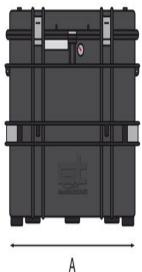
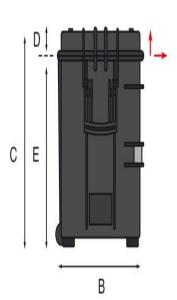
ALL.IN.ONE PP Tool box suitable for drawers









Internal Configuration

Tool trolley specifically engineered for the professionals that need to carry a variety of hand tools, power tools and spare components, making it the ideal companion for all kind of MROs.

Comes in a sturdy injection molded body

made in copolymer polypropylene, able to withstand shocks, rough usage and harsh weather conditions, features two side handles, an extractable trolley handle (990 mm. extended height) and four robust and silent wheels. The upper compartment closed by the top lid, contains a removable tray for spare hand tools placed on top of a recessed area where 5 small component boxes or a laptop computer can be stored. The lower compartment, protected by a collapsible front door, can accommodate 3 to 8 removable drawers of variable height (30-60-95 mm.) with a variety of optional inner configurations such as pre-cubed bicolor foam layers, bin boxes for small components, and even specifically designed tool pallets, for all kind of small and big hand

All drawers, while completely accessible when open, are provided with a self restrain stop to prevent the accidental falling out. A central single key lock, as well as a metal reinforced padlock hole, grants the possibility to secure completely all compartments with one single key.

A number of optional accessories such as Copyright © 2024 - GT Line srl - Via del Lavoro, 9 - 40053 Loc. Crespellano Valsamoggia (Bologna) - Italy - Phone +39/051/65041 - Fax +39/051/734925 sales@gtline.com - www.gtline.com

lid tool pallets, pivoting wheels set, and extra drawers are available to make this product your Personal Maintenance Assistant.



THIS PRODUCT IS POWERED BY INTELLIRESPOND, the free App that allows for personal tool inventory and control of the content.

Please visit www.intellirespond.com

General features:

- 2 sides handles
- Telescopic handle
- 4 robust and silent self-oiling wheels
- Unique "stop-in-open-position" drawers system
- Removable tray in the upper compartment
- 5 small component boxes (2 x WL01 2 x

WL02 - 1 x WL04)

- Central lock with key
- I.D. removable label
- Various padlockable points
- Label for content identification
- Several optional accessories
- Great versatility in configurations
- 2 jam free top lid latches with easy opening mechanism
- 2 front main door latches
- Stackability

THE DIMENSIONS SHOWN IN THE TABLE ARE EXTERNAL DIMS

Versions

ALL.IN.ONE

ALL.IN.ONE ALL.IN.ONE

ALL.IN.ONE

ALL.IN.ONE

ALL.IN.ONE

ALL.IN.ONE

ALL.IN.ONE

ALL.IN.ONE

ALL.IN.ONE

ALL.IN.ONE

ALL.IN.ONE

ALL.IN.ONE

ALL.IN.ONE

ALL.IN.ONE

ALL.IN.ONE













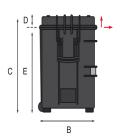






Technical features	А	В	С	D	Е
mm internal dimensions	0	0	0	0	0
	Weight Kg 0,00				
inc internal dimensions	0	0	0	0	0
	Weight lbs 0.00				





 $Copyright © 2024 - GT Line \ srl - Via \ del \ Lavoro, 9 - 40053 \ Loc. \ Crespellano \ Valsamoggia \ (Bologna) - Italy - Phone + 39/051/65041 - Fax + 39/051/734925 \\ \textbf{sales @ gtline.com - www.gtline.com}$

ALL.IN.ONEPP Tool box suitable for drawers

